FOOD ANALYSIS OF SOME RANA SPECIES IN THE HABITAT OF CARSKA BARA (YU)

E. Popovic, S. Simic and B. Tallósi

Popovic, E., Simic, S. and Tallósi, B. (1992): Food analysis of some Rana species in the habitat of Carska Bara (YU). - TISCIA 26,1-3.

Abstract. The analysis of stomach content was done for following species: Rana kl. esculenta L., R. lessonae Camerano and R. ridibunda Pallas. It was found that these species feed on different groups of invertebrates (Crustacea, Arachnida, Insecta, Myriapoda, Gastropoda and Bivalvia). Quantitative and qualitative composition of food shows that insects are predominant.

Keywords: Carska bara (YU), feeding, Rana species

E. Popovic, S. Simic, Institute of Biology, University of Novi Sad, 21000 Novi Sad, Yugoslavia, B. Tallósi, Institute for Plant Protection, Faculty of Agriculture, Novi Sad, Yugoslavia

Introduction

Frogs are significant members of food webs in aquatic habitats. Rana ridibunda inhabits the whole territory of the former Yugoslavian countries, while species R. kl. esculenta and R. lessonae are characteristic only for northern parts of the Balkan peninsula (Radovanovic, 1951; Engelmann et al. 1985). They live in all types of aquatic habitats (ponds, lakes, fish ponds, backwaters, rivers), or in their vicinity. They are representatives of lowland species except of R. ridibunda which is quite often found on hills and mountains up to 2500m altitude. They rise from hibernation at the beginning of March and April, and their reproduction season is during the first half of April and May (Radovanovic, 1951; Engelmann et al, 1985). They are voracious species, active both during daylight and night. Edible and marsh frogs hibernate in the mud of aquatic habitats; while the pool frog hibernates in land (Arnold and Burton, 1978; Engelmann et al, 1985).

Concerning the feeding of Rana species, the formerly Yugoslavian literature contains only preliminary reports (Popovic and Mikes, 1989) related to Koviljski meadow. Having in mind the importance of this problem and the insufficient studies, we have tried to contribute for its better understanding.

Methods

The quantitative analysis of frogs feeding was carried out in a sample of 32 individuals (R. kl. esculenta: 23 specimens; R. lessonae: 7 specimens and R. ridibunda: 2 specimens). Although the sample was small, obtained results were relevant because they represented the first data of this kind not only for Carska bara, but for whole area of formerly Yugoslavia. Beside that, all kinds of green frogs are protected as rare species with limiting catch permission. Accidental sample points to natural relations in representation of certain types, showing both fauna conditions of given habitat and its other ecological characteristics. They were collected in the region of Carska bara (near the Tisza) during July, 1990 at the forest edge dominated by flotant vegetation. Frogs were caught by nets and fish hooks during the period of their greater activity, from 9 a.m. to 4 p.m. Collected specimens were determined to the level of species (Engelmann et al. 1985). Sex and age were also defined. Biometrics data were also taken. After dissection, stomach contents were put into test tubes containing 70% alcohol. Stomach content determination was made according to the classification of Schmidt (1970) and Kerovec (1986).

TISCIA 26

Certain characteristics of investigated area

Carska bara presents an inundated area of the river Tisza around the mouth of the river Begej. On the right side of Carska bara, there is a fish pond surrounded by agrobiocenoses. It is situated behind the protection embankment. Around it, there is a marshy forest association Saliceto-Populetum nigrae; a swampy association of Scirpo-Phragmitetum is spreading in front of it. Floating association of Nymphaeetum albo-luteae and submersed Myriophyllo-Potametum are predominant along the shore of the pond. This kind of area offers suitable conditions for survival and development of heterogeneous fauna.

Results and discussion

Rana species are abundant and widely spread group of amphibians in Vojvodina. That is the reason generally they have an important role in the nature and especially in the population regulation of other animals they feed on. Performed under the international project "Exploration of the River Tisza", a new study about the feeding of these species has been initiated.

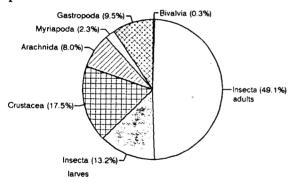


Fig. 1. Food contents of analyzed frog species.

Quantitative and qualitative composition of food shows that insects are predominant in the food of Rana species. The insects were represented with 171 (49.1%) adult forms (Fig. 1.). Beside adults, insect larvae with 46 specimens (13.2%) were also found, making a total of 62.3% The species of the food quantity. (Hymenoptera) the Formicidae were represented among insects. This is conditioned by a selective preference for the prey in question. At the same time it points out also the specificity of biocenotic components of the analyzed biotop. Other classes of invertebrates had a following share in food contents: Crustacea

17.5%; Arachnida 8%; Myriapoda 2.3%; Gastropoda 9,5% and Bivalvia 0.3%. From analyzed area, data of Gastropoda participation in food is in accordance with those from Kminiak (1978), and Popovic and Mikes (1989), (9.2% and 10.6%, respectively). But opposite Kminiak (1978), we did not record Oligochaeta presence in stomach contents.

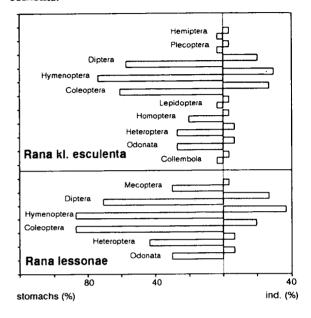


Fig. 2. Quantitative and qualitative presence of some insect orders in the stomachs of analyzed frog species.

Although the sample was not standardized in regard to the number of analyzed specimens, it was possible to recognize certain relations in feeding, on the basis of obtained results. With species R. kl. esculenta, beside insects and their larvae, the class of Crustacea (22.6%) was quite noticeable. This was not the case with pool frog (3.5%; Fig. 2.). One specimen of the edible frog had 42 individuals in its stomach content, and therefore there is such a high percentage of Crustacea in food. Then, there were the representatives of the class Arachnida, Gastropoda and Myriapoda. Only one individual of class Bivalvia was found in a stomach content. Hymenoptera (74% - 35 sp.) predominated among insects (Fig. 3.) because of the large individual number of Formicidae species. Coleoptera (60,9% -31 sp.) and Diptera (56.5% - 24 sp.) had also an important role in feeding of edible frog, while it is not the case wit other insect groups. According to Kminiac (1978) and Popovic and Mikes (1989), Coleoptera takes part with 44.5% and 54.1%, and Diptera with 7.6% and 13% in edible frog food.

Such differences of food contents were the result of differences in habitat conditions.

With species R. lessonae, the percentage of food composition was almost the same. It was the case both in other groups of invertebrates, as well as for some species of insects (Fig. 2. and 3.). The only obvious difference was in relation to the presence of Crustacea species.

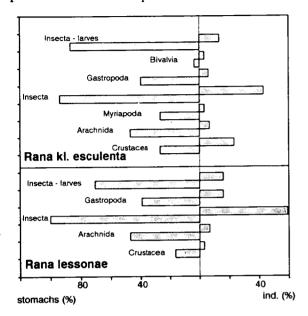


Fig. 3. Quantitative and qualitative presence of some invertebrate classes and their larvae in stomachs of analyzed frog species.

The analysis of stomach contents of only two marsh frog specimens provided us with insufficient result for comparison with data obtained for other two species. The insects were represented with only 4 specimens in the stomach contents (*Hymenoptera* - 2, *Coleoptera* - 1 and *Orthoptera* - 1) and the class *Gastropoda* with one specimen.

We have especially to underline the data relating to the insufficient role of aquatic insects in feeding of genus Rana.

References

Arnold, E. and Burton, J.A. (1978): A Field Guide to the Reptiles and Amphibians. Collins, London

Engelmann, W.E., Fritzshe, J., Gunter, R. and Obst, J.F. (1985): Lurche und Kriechtiere Europas. Neumann Verlag, Leipzig

Kerovec, M. (1986): Prirucnik za upoznavanje beskrakjesnjaka nasih potoka i rijeka (The handbook of invertebrates in Yugoslavian streams and rivers), SNL, Zagreb

Kminiak, M. (1978): Food composition of certain Amphibians at the beginning of their seasonal activity. Acta Fac. verum natur. Univ. comen. Zool. 23,105-114.

Peterson, A. (1953): Larvae of Insects, Part II., Columbus, Ohio, USA.

Popovic, E. and Mikes, M. (1989): Ishrana nekih vrsta roda Rana (Amphibia: Anura) u Vojvodini (The feeding of some frog species from genus Rana (Amphibia: Anura) in Vojvodina), Naucni skup: "Josif Panic i prirodne nauke", 23. 24. X, Beograd.

Radovanovic, M. (1951): Vodozemci i gmizavci nase zemlje (Amphibians and Reptiles of Yugoslavia), Naucna knjiga, Beograd.

Schmidt, L. (1970): Tabelice za determinaciju insekta.

Prirucnik za agrome, sumare i biologe (Determination tables for Insects. The handbook for students of agronomy, forestry and biology), Sveuciliste u Zagrebu, Zagreb

Slavinic, Z. (1952): Nizijske sume Vojvcodine (Die Niederungswälder der Vojvodina), Zbornik za prirodne nauke Matice Srpske, 2,17-39, Novi Sad.

Slavnioc, Z. (1956): Vodena i braska vegetacija Vojvodine (Die Wasser- und Sumpfvegetation der Vojvodina), Zbornik za prirodne nauke Matice Srps ke, 10,5-73, Novi Sad.